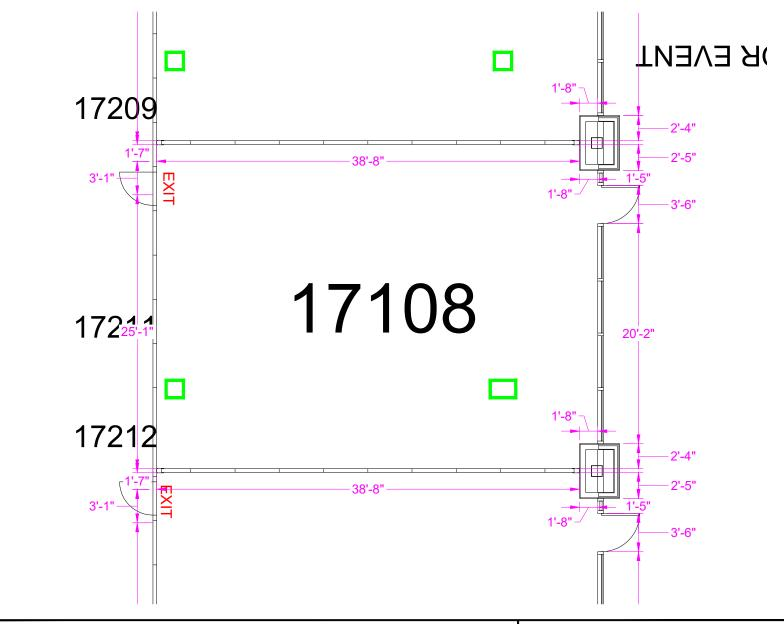
Please be aware of building support columns with fire equipment in or around your booth space. General booth guidelines can be found here:

https://www.namm.org/exhibit/thenammshow/important-guidelines/display-guidelines-rules-regulations

NOTE: Fire equipment must be visible and accessible at all times



REFERENCE GUIDELINES (unless otherwise noted on map)

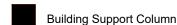
FS (Fire Strobe): ACC exhibit hall are 20' height; ACC lobbies are 6'7" height from the floor. FE (Fire Extinguisher): Must remain visible, accessible and unobstructed

SP (Fire Speaker): 6"x6" & located at 9'9" height from the floor and shall be visible

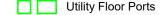
and unobstructed FHC (Fire Hose Connection): Must remain visible, accessible and unobstructed FDR (Facility

PLEASE NOTE:

- This diagram indicates the size and approximate position of the obstruction within the booth with measurements. This may vary slightly onsite once the floor has been marked
- All fire equipment on columns must remain visible and accessible at all times and fire hoses must be clear to the aisle.
- Fire alarm devices have a strobe and a speaker at two different heights on a column
- Materials may not be affixed to columns; damage will be billed back to the exhibitor by the Anaheim Convention Center.



Exhibitors are free to brand & build around columns, as long as fire equipment is clear and nothing is adhered to the column or physical building.





Door Release): Must not be blocked